With its performance, versatility, and robustness, the MS-820 has universal appeal to any industry planning to automate or improve bar code tracking.

The MS-820 scanner's capacity to read various bar code densities from 3 to 30 inches makes it the leader in the class of high-speed, fixed-mount industrial scanners. Using advanced technology in decoding, optics, and analog processing, the MS-820 can decode high density labels throughout its scan speed range.

The MS-820's IP65 and heavy industrial rating makes it ideal for applications such as conveyors, assembly lines, or embedding within machinery.

MS-820

INDUSTRIAL BAR CODE SCANNER

Extended Reading: The MS-820 is capable of reading distances between small and large packages. It can read symbols out to 30 inches (76.2 cm) at a 60° scan angle, up to 10 inches (25.4 cm) wide.

IP65 Enclosure: Heavy-duty, die-cast aluminum housing and industrial sealing safeguard the circuitry and optical components from dust and moisture. This makes the MS-820 impervious to the harmful effects of industrial environments.

Noise Protection: Fully shielded circuitry protects the MS-820 from the invasion of electrical fast transients (EFT), electrical static discharge (ESD), and radio frequency



interference (RF). Signal integrity is assured with circuitry specifications designed to International Electrotechnical Commission (IEC) standards of 801-4 Level 4 for EFT and 801-2 Level 4 for ESD.

Symbologies:

Like all Microscan scanners, the MS-820 scans virtually all widely used bar code symbologies, including:

PDF417Code 128Code 39

• I 2 of 5

CodabarUPC/EANCode 93

Real-time Controls: Discrete input/output connections consisting of three optoisolated programmable outputs, one trigger input, and one programmable input provide versatile programming options. Microscan offers sophisticated match code routines that can be programmed for specific application needs.

Reverse Video: This feature allows users the flexibility to read light-on-dark or dark-on-light bar codes.

Downloadable Software: The MS-820 uses flash memory that allows firmware updates to occur onsite.

Versatile Mounting: Blind-threaded mounting holes, located on the bottom and top of the scanner, eliminate the need for bulky accessory brackets. This allows the MS-820 to be mounted to any flat surface.

ESPTM Easy Setup Program: Microscan's ESPTM software is a user freindly, windows-based setup program that gives the user a simplified configuration tool. It is compatible with Windows 95, 98, NT, and 2000.

Support Options:

- · Installation assistance
- Service agreements
- Training
- On-site support
- · Extended warranty

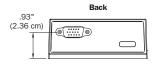


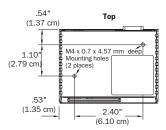
MS-820 INDUSTRIAL BAR CODE SCANNER

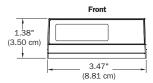
SPECIFICATIONS AND OPTIONS

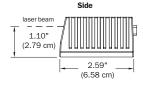
MECHANICAL

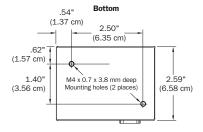
Length: 3.47" (8.81 cm) **Width:** 2.59" (6.58 cm) **Height:** 1.38" (3.50 cm) **Weight:** 7.5 oz. (212 g)











ENVIRONMENTAL

Enclosure: die-cast aluminum, IP65 rated **Operating temperature** 32° to 122°F (0° to 50°C)

Humidity: Up to 90% (non-condensing) **Ambient light immunity:**

- 450 foot candles (indoor: fluorescent, incandescent, mercury vapor, sodium vapor)
- 1800 foot candles (soft outdoors)

EMISSIONS

Heavy Industrial: EN 61000-6-2:1999 Radiated Emission: EN 55022:1998

Class A 30-1000 MHz

Conducted Emissions: EN 55022:1998 Class A .15-30 MHz

71000 71 .10 00 WII IZ

LASER LIGHT

Type: Laser diode

Output wavelength: 650 nm nominal/780 nm nominal (optional)

Operating life: 50,000 hours @ 25°C Safety class:

· Visible laser: CDRH Class II, 650 nm

• Infrared laser: CDRH Class I, 780 nm

LOW DENSITY RANGE DATA

Narrow-bar-width	Read Range	Read Range Scan Width
.0075" (.002 mm)	10 to 12" (25 to 30.5 cm)	N/A
.010" (.254 mm)	7 to 16" (17.8 to 40.6 cm)	10" at 12" (25.4 at 30.5 cm)
.015" (.381 mm)	6 to 19" (15.2 to 48.3 cm)	N/A
.020" (.508 mm)	5 to 22" (12.7 to 55.8 cm)	N/A
.040" (1.02 mm)	4 to 30" (10.2 to 76.2 cm)	N/A

HIGH DENSITY RANGE DATA

Narrow-bar-width	Read Range	Read Range Scan Width
.0033" (.084 mm)	Call Microscan	N/A
.005" (.127 mm)	4" to 5.5" (10.2 to 14 cm)	4" at 4.5" (10.2 at 11.4 cm)
.0075" (.191 mm)	3.5" to 6.75" (8.9 to 17.1 cm)	5" at 4.5" (12.7 at 11.4 cm)
.010" (.254 mm)	3.25" to 8" (8.2 to 25.4 cm)	N/A
.015" (.381 mm)	3" to 9" (7.6 to 22.9 cm)	N/A

*Ranges based on a Grade A, Code 39 label.

If your read range falls outside the above ranges, please call Microscan.

SCANNING PARAMETERS

Mirror type: Rotating, 10-faceted Optional raster mirror image: 10 raster scan lines over a 2-degree arc (or 0.500 inch raster height at 8-inch (20.3 cm) distance). Scan rate: Adjustable from 350 to 1100 scans/second, default=400
Scan width angle: Typically 60°

Pitch: ±50° maximum Skew: ±40° maximum Label contrast: 25% min. absolute dark to light differential at 650 nm wavelength.

length.

COMMUNICATION INTERFACE

Interface: RS-232/422/485

Optional Interface: DeviceNet and Ethernet (Modicon) can be used with an accessory protocol box.

PROTOCOLS

Point-to-Point • Point-to-Point w/RTS/ CTS • Point-to-Point w/XON/XOFF • Point-to-Point w/RTS/CTS & XON/XOFF • Polling Mode D • Multidrop • Daisy Chain • User Defined • User Defined Multidrop

CODE TYPES

Standard codes: Code 39, Codabar, UCC EAN-128, Interleaved 2 of 5, Code 128, and PDF417. **Other codes:** Code 16K, Code 49, Code 93, EDP & STK/EDP, MSI Code, PharmaCode, Plessey Code

Applications Standard: AIAG, UCC/EAN-128

PIN ASSIGNMENTS

Pin No.	Function	
1	Power 10–28 VDC (+) (in)	
2	TXD 232/422/485 (-) (out)	
3	RXD 232/422/485 (-) (in)	
4	Signal ground	
5	Trigger (-) (in)	
6	Aux TXD 232/422/485 (+) (out)	
7	Output 1 (+)	
8	Default (in)	
9	Trigger (+) (in)	
10	Aux RXD 232 CTS/422/485 (+) (in)	
11	Output 3 (+)	
12	New master (+) (in)	
13	Chassis ground	
14	Output 2 (+)	
15	Outputs 1,2,3 (-)	

CONNECTOR

Type: 15-pin high density D-subminiature plug

ELECTRICAL

Power requirement: Input, 10–28 VDC 200 mV p-p max. ripple, 2.7 watts rated 24 VDC (standard)

DISCRETE I/O

Trigger Input: Opto-isolated, 10–28V rated, (12 mA @ 24 VDC)

Outputs (1, 2 & 3): Opto-isolated, 10–28V rated, ($I_{\rm ce}$ <100 mA @ 24 VDC, current limited by user)

SAFETY CERTIFICATIONS

CDRH, FCC, UL/cUL, TüV, CE, BSMI



ISO 9001/Cert. No. 00-1047

©2001 Microscan Systems, Inc. 06/01 Specifications subject to change.

Product specifications are given for typical performance at 25°C (77°F) using grade A labels. Some performance characteristics may vary at high temperatures or other environmental extremes.

Warranty–One year limited warranty on parts and labor. Extended warranty available.

MICROSCAN.

Microscan Systems, Inc.

Tel 425 226 5700 / 800 251 7711 Fax 425 226 8250

Microscan Europe

Tel 31 172 423360 / Fax 31 172 423366

Microscan Asia Pacific R.O.

Tel 65 846 1214 / Fax 65 846 4641

Part of a full range of sales tools available from our web site.

www.microscan.com E-mail: info@microscan.com